




ROBOTICS

IRB 6620LX

Industrial robot on linear axis



IRB 6620LX has the combined advantages of both linear axis and articulated robots, resulting in a 6-axis robot with 150 kg capacity, large scalable work envelope and the inherent flexibility of ABB's articulated robots. It is designed with high performance and reliability in mind resulting in high productivity and utilization.

Optimized working range for various applications

The IRB 6620LX is targeted at various machine tending and material handling applications that can be solved easier, more flexible and cost effective compared to customized linear handling systems. One IRB 6620LX can replace many complex material handling systems, which reduces investment and maintenance costs.

The IRB 6620LX is well suited for applications such as power train assembly, heavy arc welding, grinding, and gluing and opens up for new, cost-effective opportunities beyond the existing use of industrial robots.

The inherent flexibility

The IRB 6620LX combines the advantages of a linear gantry and articulated robot to perfection. It is a cost effective and flexible solution that can operate several machines or stations within a robot cell without compromising on performance. As a result, productivity and utilization are improved at the same time as investment, maintenance and changeover costs are reduced.

The IRB 6620LX's workspace can be tailored for different applications by adapting the length of the linear axis up to 33 m and the height up to 4 m. The robot arm can be mounted either by side or inverted to ensure optimized working range. The IRB 6620LX can be readily fitted or adapted to existing factory layouts, which reduces investment, installation and capital cost ensuring a quick return on investment.

High performance and reliability

The unparalleled speed and acceleration on the linear axis of the IRB 6620LX secures the shortest possible cycle time at highest possible accuracy, even at large distances and with a full payload. This is a result of ABB's motion control technology TrueMoveTM and QuickMoveTM.

Foundry Plus 2

The IRB 6620XL's 5-axis robot arm is available in ABB's Foundry Plus 2 protection which includes IP67. The linear axis has IP66 protection as standard.

Improved accessibility and personal safety

In machine tending applications the IRB 6620LX offers better handling possibilities compared to conventional solutions as it can access machines either from the top or the side. In addition, overhead rail mounted robots provide open access in front of machines for maintenance work, handling of short batches and quick changeovers. As a result, personal safety is improved, as the robot is not present when operating the machine manually.

Main applications

- · Machine tending
- · Material handling
- · Powertrain assembly
- Heavy arc welding
- Grinding

Specification

Robot version	Reach (m)	Payload (kg)	Armload (kg)
IRB 6620LX	1.9	150	50
Number of axes	6		
Number of robot arms	1 - 2*		
Protection	IP67) Ax	Axis 1: standard + IP66 (connetors IP67) Axis 2-6: standard/Foundry Plus 2 + IP54/ IP67	
Mounting	Inverted	, Side	
Controller	IRC5 Sin	gle cabinet	

^{*}Please contact ABB for two robot arms configurations on a single linear axis.

Performance (according to ISO 9283)

	Position repeatability
IRB 6620LX	0.05 mm

Actual value is equal or below the given value.

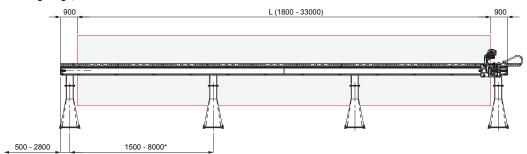
Technical information

Electrical connections		
Supply voltage	200-600 V, 50-60 Hz	
Physical		
Linear axis length	1.8 - 33 m	400 mm increments
Linear axis height	2.5 - 4.0 m	100 mm increments
Manipulator weight	610 kg	5-axis manipluator only

Environment		
Ambient temperature for mechanical unit:		
During operation	+ 5°C (41°F) to + 50°C (122°F)	
During transportation and storage	- 25°C (- 13°F) to + 55°C (131°F)	
During short periods (max. 24h)	up to + 70°C (158°F)	
Relative humidity	Max. 95%	
Safety	Double circuits with supervision, emergency stops and safety functions, 3-position enable device	
Fmission	FMC/FMI-shielded	

Data and dimensions may be changed without notice.

Working range, linear axis structure



 $^{^{\}star}$ = Up to 12000 mm is possible, but performance may be affected

abb.com/robotics

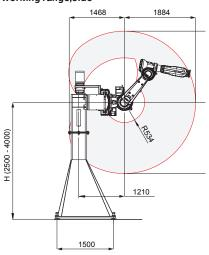
We reserve the right to make technical changes or modify the contents of this document without prior notice. With regard to purchase orders, the agreed particulars shall prevail. ABB does not accept any responsibility whatsoever for potential errors or possible lack of information in this document.

We reserve all rights in this document and in the subject matter and illustrations contained therein. Any reproduction, disclosure to third parties or utilization of its contents – in whole or in parts – is forbidden without prior written consent of ABB. Copyright@ 2019 ABB
All rights reserved

Movement

Axis movement	Working range	Axis max. speed
Axis 1 Travel length, Linear	1.8 to 33 m	Travel speed 3.3 m/s
Axis 2 Arm	+125° to -125°	90°/s
Axis 3 Arm	+70° to -180°	90°/s
Axis 4 Wrist	+300° to -300°	150°/s
Axis 5 Bend	+130° to -130°	120°/s
Axis 6 Turn	Default: +300° to -300° Max. rev: ± 96	190°/s

Working range, side



Working range, inverted

